Nitesh Shah

Director –Commodities Strategist research@etfsecurities.com



18th July 2017

ETF Securities Commodity Research:

Above-target inflation will be supportive for gold and silver

Summary

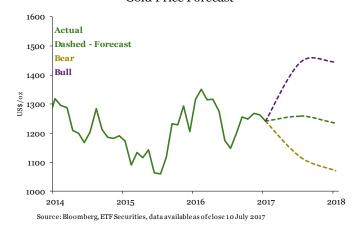
- An upside surprise in US inflation will drive gold higher by the end of this year, before paring gains by Q2 2018
- We expect silver to outpace gold, rising 13% by end of Q2 2018, bringing the elevated gold to silver ratio down closer to its long-term average
- Downside risks in both metals will be limited by the gradual nature of Federal Reserve policy changes

In this note we provide an update to our gold and silver forecasts using our in-house modelsⁱ. Our gold model has four key inputs: US inflation rates, US nominal 10-year government bond yields, US dollar exchange rate and speculative positioning in gold futures. Our silver model uses our gold price forecast in combination with drivers of physical demand and supply silver.

Base case for gold: largely sideways

We expect gold to rise to US\$1260/oz by year-end and then decline to US\$1230 by Q2 2018. It is largely an upside surprise in inflation that will drive the price of gold higher. Rising interest rates will cap gains. Downside pressure on gold will be limited by the gradual nature of rate increases.

Gold Price Forecast



Fed tightening continues...

We believe that the Federal Reserve (Fed) will raise interest rates once more in 2017 and reduce the size of its balance sheet by allowing securities it holds to mature without reinvesting proceeds. The Fed will continue to tighten policy in 2018 with a combination of a rate increase and further balance sheet reduction in the first half of the year.

US nominal 10-year yields are likely to rise to 2.8% by the end of this year and 3.2% by mid 2018 from 2.4% at the moment as a result of Fed tightening. We expect the yield curve to flatten less than in normal rate-tightening cycles because part of the tightening is targeted at the longer end of the curve (i.e. the balance sheet shrinking due to the Fed not reinvesting maturing bonds).

...but real interest rates to remain subdued

However, we believe that inflation will rise above 2%, dampening the increase in real interest rates. Strength in the labour market has not translated in higher wages yet, but we believe it will do. The Congressional Budget Office's estimate of the long-term natural rate of unemployment is 4.7%. With the current unemployment rate at 4.4%, we should start to see inflation rise. We expect CPI inflation of 2.3% by year-end and 2.5% by Q2 2018.

US Dollar to appreciate

Rising US interest rates and widening interest rate differentials are likely to push the trade-weighted dollar up by 3% by year-end and 6% by Q2 2018. A US Dollar appreciation will be negative for the gold price.

Speculative positioning to remain elevated by historic standards

Investment in gold is often a gauge of investor anxiety. While we think that some of the key risks around the rise of populism in Europe have eased, a number of other risks are present and investors are likely to seek hedges in the form of gold. Some of these risks include (but are obviously not limited to):

- Continued sabre rattling between nuclear powers of US and North Korea
- Rising tensions in the Middle East as Qatar fails to bow to its neighbours demands
- A surge in trade protectionism as US follows through with

recent threats

To be clear, we don't expect a full-scale war as a base case scenario, but the presence of these risks will weigh on investors minds. We expect speculative positioning in gold futures to remain around 120k contracts net long, somewhat higher than the long-term average of 89k, but significantly below the post-Brexit high of 348k in July 2017.

Alternative scenarios

The following table summarises alternative scenarios for gold in Q2 2018.

Q2 2018	Base	Bear	Bull
Fed policy	50bps rate increase and no reinvesting of maturing assets	75bps rate increase and additional sale of assets on balance sheet	· -
Inflation	2.5%	2.0%	3.1%
Nominal 10 year yields	3.2%	3.5%	2.6%
US\$ exchange rate	6%	9%	2%
Speculative positioning	120k	40k	200k
Gold Price	US\$1230/oz	US\$1071/oz	US\$1445/oz

In the bear case for gold, the Fed becomes more hawkish, driving rates up more aggressively and shrinks its balance sheet quicker. Given typical lags, inflation will not have fallen below 2% by that time. Subdued interest in gold will drive speculative positioning down to 40k contracts net long.

In the bull case for gold, the Fed gets complacent in tightening policy as it waits for further confirmation that the recovery is progressing. Inflation runs higher at 3.1%. Speculative positioning in gold jumps up to 200k contracts net long as investors become concerned about a disorderly unwind after a protracted period of loose policy.

Silver to outperform gold

We expect silver to rise to US\$18.70/oz by year-end before easing to US\$18.10 by Q2 2018.

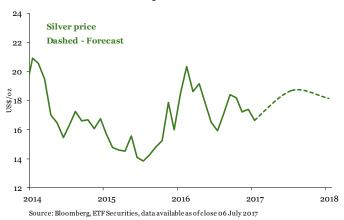
Silver has a strong relationship with gold with nearly an 80% price correlation with the metal. However, silver has more attributes of a 'regular' commodity than gold in that physical demand and supply has more influence on its price.

In our model for silver, an increase in the global purchasing managers indices (PMI) acts as a proxy for industrial demand growth. We have seen that the global PMI has plateaued in recent months after reaching a five-year high earlier this year. We expect a modest decline as emerging market countries continue to place a drag on the global index.

As a proxy for supply we look at mine investment. As 75% of silver comes as a by-product of mining for other metals we look at aggregate mining capex across the top 100 metal miners. Mining capex has been declining sharply. Looking at the top 100 miners, capex has declined by 23% over the past year. Six months ago the year-on-year drop was measured as much as 27%.

As another proxy for supply we use exchange inventory of silver. Increases in exchange inventory indicate that more of the metal is readily available. Silver exchange inventory has been elevated most of this year, but we assume it will come down to levels seen a year-ago after a sustained mining supply deficit in silver.

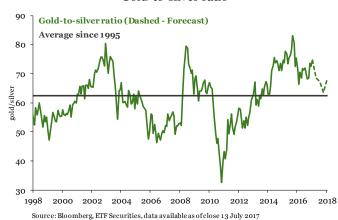
Silver price forecast



Relative prices closer to normal

The stronger growth in silver prices should see a correction in the elevated gold-to-silver ratio that we have seen in the past year. From today's prices, gold is expected to be broadly flat by Q2 2018 while silver will gain close to 13%.

Gold-to-silver ratio



3 ETF Securities Outlook 2016

ⁱ See "Policy mistakes provide upside potential for gold" for a description of our gold model and "Gold and silver: similar,

but different" for a description of our silver model.

Important Information

General


This communication has been issued and approved for the purpose of section 21 of the Financial Services and Markets Act 2000 by ETF Securities (UK) Limited ("ETFS UK") which is authorised and regulated by the United Kingdom Financial Conduct Authority (the "FCA").

The information contained in this communication is for your general information only and is neither an offer for sale nor a solicitation of an offer to buy securities. This communication should not be used as the basis for any investment decision. Historical performance is not an indication of future performance and any investments may go down in value.

This document is not, and under no circumstances is to be construed as, an advertisement or any other step in furtherance of a public offering of shares or securities in the United States or any province or territory thereof. Neither this document nor any copy hereof should be taken, transmitted or distributed (directly or indirectly) into the United States.

This communication may contain independent market commentary prepared by ETFS UK based on publicly available information. Although ETFS UK endeavours to ensure the accuracy of the content in this communication, ETFS UK does not warrant or guarantee its accuracy or correctness. Any third party data providers used to source the information in this communication make no warranties or representation of any kind relating to such data. Where ETFS UK has expressed its own opinions related to product or market activity, these views may change. Neither ETFS UK, nor any affiliate, nor any of their respective officers, directors, partners, or employees accepts any liability whatsoever for any direct or consequential loss arising from any use of this publication or its contents.

ETFS UK is required by the FCA to clarify that it is not acting for you in any way in relation to the investment or investment activity to which this communication relates. In particular, ETFS UK will not provide any investment services to you and or advise you on the merits of, or make any recommendation to you in relation to, the terms of any transaction. No representative of ETFS UK is authorised to behave in any way which would lead you to believe otherwise. ETFS UK is not, therefore, responsible for providing you with the protections afforded to its clients and you should seek your own independent legal, investment and tax or other advice as you see fit. 978



ETF Securities (UK) Limited 3 Lombard Street London EC3V 9AA United Kingdom